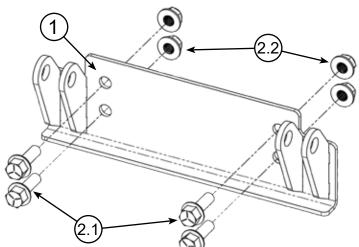
JOHN DEERE GATOR XUV 550


Plow Mount PART #105455 Rev B

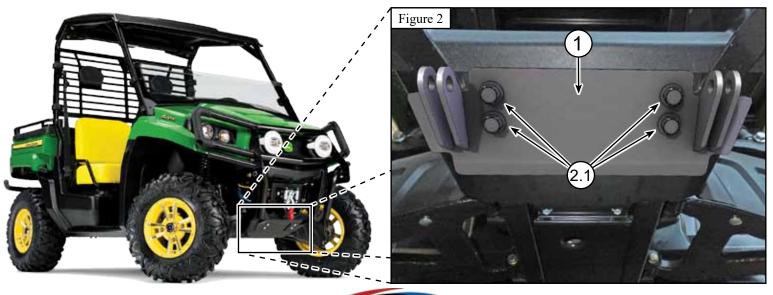
Kit Components:		
Item #	Qty.	Description
1	1	Plow Mount (106451)
2	1	Hardware Kit (HK-149)
2.1	4	1/2"-13 X 1.5" Hex Bolt Flange Serrated GR5
2.2	4	1/2"-13 Hex Nut Flange Nylock GR5

Note: Make sure all hardware needed to complete this mount is in the package. Thoroughly read through and understand the instructions before installing.

- Remove bolts (A) on front lower panel as shown in Figure 1. Bumper will stay in place.
- Place Plow Mount (1) over the lower front panel as shown in Figure 2. Use Bolts (2.1) and Nuts (2.2 Not Shown) to secure the Plow Mount (1) and Bumper.
- 3. Tighten all bolts evenly.
- 4. See UTV Push Tube Instruction Manual for Push Tube attachment.













©2024 Copyright Kappers Fabricating, Inc. All rights reserved